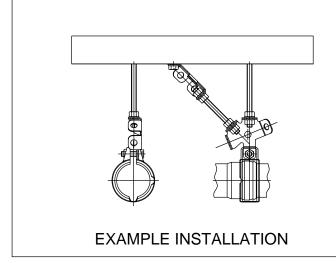
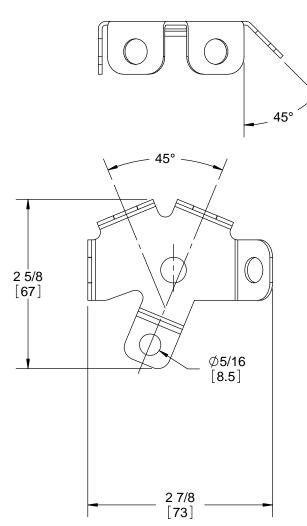
JOSAM PUSH-FIT™ TYPE 316L STAINLESS STEEL SWAY BRACE USED TO SECURE PIPE CLAMPS TO BUILDING STRUCTURE.

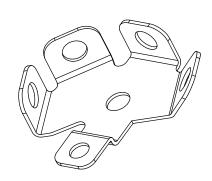
SS ACCESSORY

PUSH-FIT SWAY BRACE

SERIES JA-3000







DIMENSIONS IN INCHES [mm] UNLESS OTHERWISE NOTED.

DATE OF LAST CHANGE: 7/19/18

DIMENSIONS ARE SUBJECT TO MANUFACTURERS TOLERANCES AND CHANGE WITHOUT NOTICE. WE CAN ASSUME NO RESPONSIBILITY FOR USE OF SUPERSEDED OR VOID DATA.



NOTES