CLOSET CARRIERS

Advantages of Off-The-Floor Plumbing Fixtures

WHY OFF-THE-FLOOR PLUMBING FIXTURES?

The reasons are many – including aesthetics, installation, cost, maintenance and sanitation. This concept in modern plumbing has been acknowledged for many years by leading architects, engineers and mechanical contractors to be far superior in all respects to systems with floor-mounted fixtures. The more significant advantages of off- versus on-the-floor plumbing fixtures and their required support and drainage systems are presented on these pages for your consideration when specifications are written.

AESTHETICS

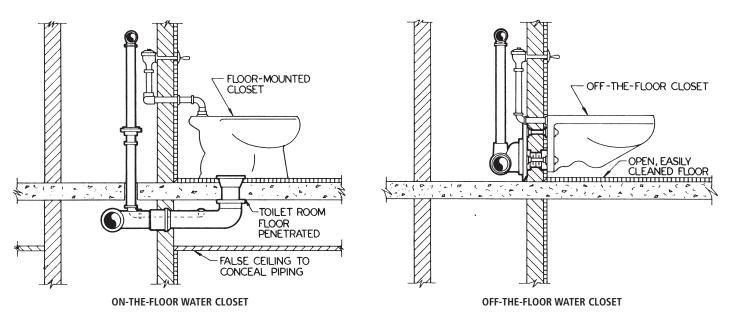
In keeping with the current trends of architectural design toward smooth, uncluttered lines, off-the-floor plumbing fixtures are the necessary practical complement in toilet and restroom décor. Victorian pedestals and unsightly floor-mounted closets of a bygone year cannot be aesthetically integrated in contemporary designs.

INSTALLATION

Many factors, including cost, material, labor required, space, handling and others must be thoroughly evaluated when planning an installation. With on-the-floor water closets, slabs must be penetrated and sleeved at each fixture to accommodate waste piping which, in many instances, has to be suspended below the slab.

Such suspended piping requires concealment in multi-story installations, thereby necessitating drop or furred ceilings in the rooms below. The fitting and assembly of waste piping in such installations, as a rule, must be accomplished on the spot with the aid of scaffolding and extra mechanics, which contributes to high construction costs and affects not only the mechanical contractor but the structural, floor, wall and ceiling mechanics as well.

Conversely, with off-the-floor fixtures, there is no slab penetration in toilet room areas. The support and piping systems are concealed behind the walls. Such systems are ideally suited to the modern modular plumbing concept as they are readily fabricated either on site or in the contractor's shop at significant savings over conventional piece-by-piece assembly. A well planned and executed off-the-floor fixture installation today will provide lasting benefits appreciated by future building occupants and owners.



MAINTENANCE AND SANITATION

10

The benefits of off-the-floor plumbing will immediately become evident to those involved in maintenance. Mechanically, off- and on-the-floor plumbing installations are similar in terms of service required. However, when service is necessary, it is generally agreed that off-the-floor fixtures and attendant systems are more easily maintained. With no obstructions, daily floor cleaning is accomplished more effectively in far less time than needed to work around on-the-floor fixtures.

Toilet rooms are the most susceptible of all rooms to unsanitary conditions. Therefore, sanitation should be the foremost consideration in the design of such rooms. On-the-floor fixtures, regardless of their efficiency or manufacture, provide natural harbors at the base for accumulated filth, which is virtually impossible to remove, never allowing total sanitation. The ever-present problem of floor deterioration adjacent to and under on-the-floor fixtures is completely eliminated with off-thefloor installations. Off-the-floor plumbing fixtures eliminate this potential health hazard, and toilet room floors are clear of obstructions which hamper efforts to achieve proper sanitary maintenance. Another advantage of off-the-floor fixtures is that they provide much greater rentable or usable floor space than do on-thefloor fixtures, and that is a factor which should be considered when fixture selection is made. The specification of off-the-floor fixtures will prove to be a wise and practical decision.

CLOSET CARRIERS

Advantages of Off-The-Floor Plumbing Fixtures

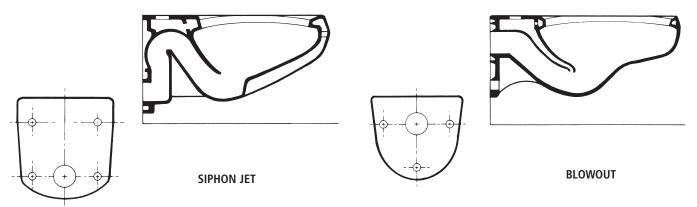
SUPPORT & DRAINAGE SYSTEMS

When JOSAM entered into the manufacturing of off-the-floor plumbing fixture carriers and fittings, extensive research was conducted into the requirements for support and discharge of these fixtures. From this research, the design of the JOSAM line of carriers and fittings evolved, including such innovations as invertible carriers to mount either siphon jet or blowout water closets, common vents on back-to-back fittings, dual feet on closet carriers to accommodate all fixture roughing heights in any floor construction and many others.

Our innovations have been copied, but not equaled, and they paved the way for universal acceptance of this line of products. In the ensuing years, this product line has been expanded to meet new requirements as they develop in the dynamic construction industry. The result is today's most comprehensive range of products for off-the-floor plumbing fixture support and drainage.

TYPES OF WATER CLOSETS

Prior to the introduction of JOSAM universal carriers, it was necessary to specify carriers for each specific type of water closet. Even though JOSAM has taken this task out of carrier specifications, water closet types should be understood. There are two basic types of water closets, identifiable by their flushing action, that are normally used in commercial installations requiring carriers. These are siphon jet and blowout action water closets. The siphon jet bowl is attached to the carrier with four mounting studs arranged in a rectangular pattern whereas the blowout bowl is mounted on three studs arranged in a triangular pattern, point down. By inverting the carrier body, JOSAM carriers accommodate either type. Both siphon jet and blowout type water closets are also produced in floor-mounted wall-out-let pattern and require special drainage fitting connections.



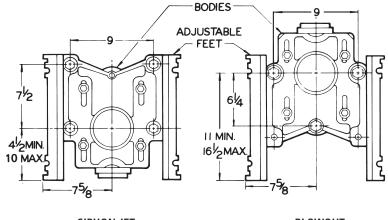
This type, because of its quiet, efficient, sanitary flushing action, is usually specified in most commercial, institutional and hotel applications. Water is introduced into the bowl through the rim and up leg of trap through jets placed there to fill the trapway thus creating siphonic action to quickly evacuate the bowl. The large water surface in the bowl insures sanitation.

This type is particularly suited to heavy use applications such as public facilities in stadiums and terminals. The flushing action produced by the jet of water in the outlet passage is strong for rapid evacuation of the bowl. Fouling problems are minimal. However, because of the powerful flushing action, this type of closet is noisy to operate.

CARRIER

ONE CARRIER FOR SIPHON JET OR BLOWOUT

CHASE-SAVER[®] is shipped pre-assembled for siphon jet closets and is quickly inverted for use with blowout closets.



SIPHON JET

BLOWOUT