

FLOOR DRAINS • Round Tops

32150 SERIES

APPLICATION

For use in heavy traffic areas such as packinghouse kill floors. One drain body is connected to the waste line and the other to the blood tank. During slaughtering, the SUPER-FLO® grate is placed in the drain connected to the blood tank and the waste line is plugged with the solid cover. The grate and cover are interchanged during wash down and clean up.

SPECIFICATION

JOSAM 32150 Series coated cast iron Floor Drains with double drainage flanges, weepholes, bottom outlets, 9" round tops, one body furnished with a solid bronze plug, the other body furnished with an extra heavy-duty, anti-tilting, SUPER-FLO® grate with perimeter drainage slots.

Available Options

- -1 Satin Finish Nikaloy Top
- -2 Satin Finish Bronze Top
- -7 Ductile Iron Grate
- Fixed Extension Collar, Cast -44 Iron (Specify Hgt.), 3" Std. -44-92
- Fixed Extension Collar, Galv. (Specify Hgt.), 3" Std. -92 Galvanized Cast Iron Parts
- -ARE Acid-Resisting Epoxy

Th	re	ad	ed	Ou	tlet
In	sid	e	Cau	ılk	Out
		-			

OUTLETS:

-T

-Х

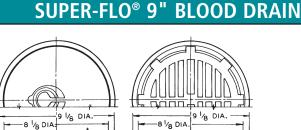
-Y

-Z

Hub Outlet with Gasket

Outlet

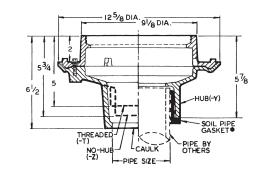
No-Hub Outlet



5/8

BODY WITH EXTRA HEAVY CAST IRON GRATE

BODY WITH SOLID BRONZE GROUND



CONFORMS WITH ASTM-C564.

SLOT WIDTH 3/8"

 \wedge WEIGHT INCLUDES BOTH DRAINS.

	FOR OUTLET TYPE SPECIFY -T, -X, -Y	or -Z
TYPE NO.	PIPE SIZE	LBS.
32152	2	38
32153	3	41
32154	4	43

DEEP BODY, 9" TRACTOR TOP

FLOOR DRAINS

32160 SERIES APPLICATION

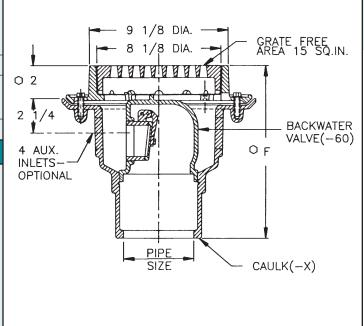
For use in heavy traffic areas such as garages and loading docks for any type of floor construction where a small to medium flow of liquid is anticipated. Deep drain body has provisions for side auxiliary inlets, which can be used to receive the waste from other fixtures or drains. The body will also accept a flapper type backwater valve for use in areas subject to backflow conditions.

SPECIFICATION

JOSAM 32160 Series coated cast iron Floor Drain with double drainage flange, weepholes, bottom outlet, inside caulk connection, round top and heavy-duty, loose-set, tractor grate.

Available Options

-7	Ductile Iron Grate	-53-92	2" Auxiliary Hub Inlet, Galv.		
-12	Square Top, Cast Iron	-54-92	2" Auxiliary Spigot Inlet,		
-15	Chained Grate		Galvanized		
-19	C. I. Undergrate with	-60	Backwater Valve		
	Satin Finish Nikaloy Top	▲ -62	"T" Handle Bronze		
-20	C. I. Undergrate with		Closure Plug		
	Satin Finish Bronze Top	A -71	Solid Cast Iron Bucket		
-44	Fixed Ext. Collar, CI,	A -81	Slotted Cast Iron Bucket		
	(Specify Hgt.), 3" Std.	A -88	Supplementary Strainer		
-49	3/4" Primer Tap	-92	Galvanized Cast Iron Parts		
-50	1/2" Primer Tap	-ARE	Acid-Resisting Epoxy		
-51	1-1/2" Auxiliary	-VP	Secured Grate,		
	Threaded Inlet		Vandal-Proof Screws		
-52	2" Auxiliary Threaded Inlet	OUTLETS:			
-53	2" Auxiliary Hub Inlet	-66	No-Hub Side Outlet		
-54	2" Auxiliary Spigot Inlet	-X	Inside Caulk Outlet		
Cannot be installed when Backwater Valve is ordered.					



Ô ADD 1/4" WHEN FURNISHED WITH NIKALOY OR BRONZE TOP.

OUTLETS:	FOR OUTLET TYPE SPECIFY -X			
-66 No-Hub Side Outlet	TYPE NO.	PIPE SIZE	F	LBS.
-X Inside Caulk Outlet	32163	3	10-7/8	48
installed when Backwater Valve is ordered.	32164	4	11-1/4	48

MARNING: Cancer and Reproductive Harm - www.p65warnings.ca.gov