# **ROOF DRAINS**

**25010 SERIES** 

## **DOWNSPOUT NOZZLE**

### APPLICATION

Used as a parapet overflow or at the base of a wall where a concealed leader discharges rainwater to the ground. Nozzle design diverts water away from the building, eliminating wall stains. Wall flange covers rough opening and serves as an anchor.

#### SPECIFICATION

JOSAM 25010 Series cast bronze Downspout Nozzle, loose wall flange and inlet threaded connection.

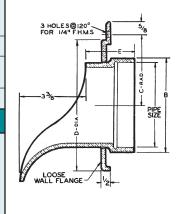
### **Available Options**

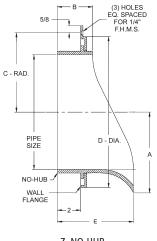
- -24 Rough Nikaloy
- -51 Satin Finish Bronze
- -BS Bird Screen

#### OUTLET:

Threaded Outlet -T

-Z No-Hub Spigot Outlet (Bronze Only)





-T THREADED

-Z NO-HUB

FOR OUTLET TYPE SPECIFY -T or -Z											
TYPE NO.	PIPE SIZE	THREADED				NO-HUB				LBS.	
		В	С	D	E	Α	В	C	D	E	LD3.
25012	*2	4	3-3/8	6	2-5/8	2-3/8	3-5/8	3	5-7/16	5-3/8	6
25013	3	4	3-3/8	6	2-5/8	3-3/8	3-5/8	3-1/2	6-7/16	5-3/8	6
25014	4	5	3-7/8	7	2-5/8	3-3/4	3-5/8	4	7-7/16	5-1/2	8
25015	*5	7-1/2	4-7/8	9	2-5/8	4-1/4	3-5/8	4-1/2	8-7/16	5-3/4	17
25016	6	7-1/2	4-7/8	9	2-5/8	4-3/4	3-5/8	5	9-7/16	5-3/4	16
25018	8	9-5/8	5-7/8	11	2-5/8	5-7/8	3-5/8	6	11-7/16	6-1/2	19
25019	10	11-1/4	6-3/4	12-3/4	2-5/8	6-7/8	3	6-7/8	13-1/16	6-1/2	18
25010-12	12	-	-	-	-	7-7/8	3	7-7/8	15-1/16	6-1/2	24

### LARGE SUMP, FLO-SEPTOR®

For 2" size, 3" is furnished with a 3" x 2" Cast Iron Bushing For 5" size, 6" is furnished with a 6" x 5" Cast Iron Bushing

### **25500 SERIES**

#### APPLICATION

Used on roof areas to receive wastewater from air conditioning units, cooling towers and other mechanical equipment installed on the roof. The solid water dam prevents storm water from entering the waste line. The internal dome strainer provides ample drainage and prevents entry of debris into the large sump.

### SPECIFICATION

JOSAM 25500 Series coated cast iron FLO-SEPTOR® Roof Drain, cast iron internal dome strainer, combined WEJLOC® non-puncturing clamp ring and solid water dam and large sump with wide roof flange and bottom outlet.

### Available Options

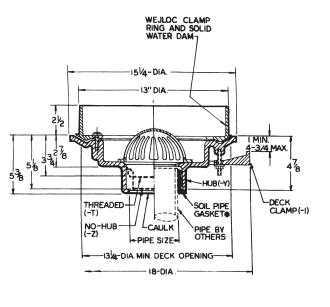
- -CR **Clamping Drain Receiver**
- **Deck Clamp Assembly** -1
- -2 Drain Receiver

92

- Deck Clamp Assembly -3
- and Drain Receiver -20 Galvanized Cast Iron Parts

#### OUTLETS:

- No-Hub Side Outlet -66
- -T **Threaded Outlet**
- -X Inside Caulk Outlet
- Hub Outlet w/Gasket -Y
- -Z No-Hub Spigot Outlet



	CONFORMS	WITH	ASTM-C564.
--	----------	------	------------

FOR OUTLET TYPE SPECIFY -T, -X, -Y or -Z					
TYPE NO.	PIPE SIZE	LBS.			
25502	2	49			
25503	3	50			
25504	4	51			
25505	5	52			
25506	6	53			

**ROOF DRAINS**